


# V:\\\d:\YAG

#### **Case Studies**







## Vascular Lesions





## **Eyelids Telangiectasia**

Case Study – VNd#027	Dr. Tzachi Shelkovitz, Israel
Patient	Female, 70 years old
Number of Treatments	1 V-Nd:YAG (5.5 mm spot size)





#### **Facial veins**

Case Study – VNd#028	Dr. Tzachi Shelkovitz, Israel
Patient	Female, 70 years old
Number of Treatments	1 V-Nd:YAG (5.5 mm spot size)





Before 4 weeks After

#### **Vascular lesions**

Case Study – VNd#030	Dr. Tzachi Shelkovitz, Israel
Patient	Male, 33 years old
Number of Treatments	3 V-Nd:YAG (5.5 mm and 2 x 4 mm <sup>2</sup> spot size)





## **Facial Telangiectasia**

Case Study – VNd#031	Dr. Tzachi Shelkovitz, Israel
Patient	Female, 31 years old
Number of Treatments	2 V-Nd:YAG (5.5 mm and 2 x 4 mm <sup>2</sup> spot size)





## **Facial Telangiectasia**

Case Study – VNd#057	Dr. Natalia Sinizina, Russia
Patient	Female
Number of Treatments	1 V-Nd:YAG (2x4 mm² spot size)

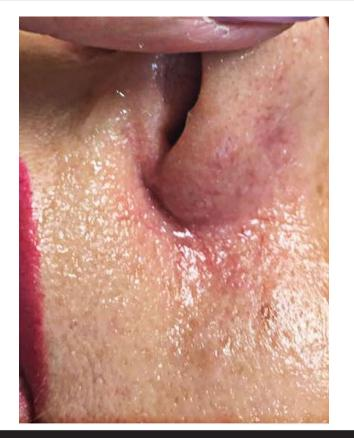




## **Facial Telangiectasia**

Case Study – VNd#058	Dr. Anna Kudrina, Russia
Patient	Female
Number of Treatments	1 V-Nd:YAG (2x4 mm² spot size)







## Décolleté – Spider veins

Case Study – VNd#002	Dr. Cruzy Tagger, Viora Ltd.
Patient	Female, 34 years old
Number of Treatments	1 V-Nd:YAG (2 x 4 mm <sup>2</sup> spot size)





Case Study – VNd#003	Dr. Cruzy Tagger, Viora Ltd.
Patient	Female, 34 years old
Number of Treatments	1 V-Nd:YAG (2 x 4 mm <sup>2</sup> spot size)







Case Study – VNd#007-A	Dr. Cruzy Tagger, Viora Ltd.
Patient	Female, 54 years old
Number of Treatments	1 V-Nd:YAG (2 x 4 mm <sup>2</sup> , 200-210 J/cm <sup>2</sup> , 15 ms, Single)





Before 1 month after



Case Study – VNd#007-B	Dr. Cruzy Tagger, Viora Ltd.
Patient	Female, 54 years old
Number of Treatments	2 V-Nd:YAG (3.5 mm spot size)







Case Study – VNd#007-C	Dr. Cruzy Tagger, Viora Ltd.
Patient	Female, 54 years old
Number of Treatments	2 V-Nd:YAG (3.5 mm spot size)







Case Study – VNd#008-B	Dr. Cruzy Tagger, Viora Ltd.
Patient	Female, 44 years old
Number of Treatments	1 V-Nd:YAG (3.5 mm spot size)





3 months after



## **Ankle – Spider veins**

Case Study – VNd#009-A	Dr. Cruzy Tagger, Viora Ltd.
Patient	Female, 44 years old
Number of Treatments	2 V-Nd:YAG (2 x 4 mm <sup>2</sup> spot size, 180-220 J/cm <sup>2</sup> , 15 ms, Single)







Case Study – VNd#009-B	Dr. Cruzy Tagger, Viora Ltd.
Patient	Female, 44 years old
Number of Treatments	2 V-Nd:YAG (2 x 4 mm <sup>2</sup> spot size, 180-220 J/cm <sup>2</sup> , 15 ms, Single)



Case Study – VNd#032	Dr. Tzachi Shelkovitz, Israel
Patient	Male, 55 years old
Number of Treatments	1 V-Nd:YAG (3.5 mm spot size)







Case Study – VNd#009-C	Dr. Cruzy Tagger, Viora Ltd.
Patient	Female, 44 years old
Number of Treatments	1 V-Nd:YAG (3.5 mm spot, 150-180 J/cm <sup>2</sup> , 15-20 ms. Single)







Case Study – VNd#009-D	Dr. Cruzy Tagger, Viora Ltd.
Patient	Female, 44 years old
Number of Treatments	1 V-Nd:YAG (3.5 mm spot size)

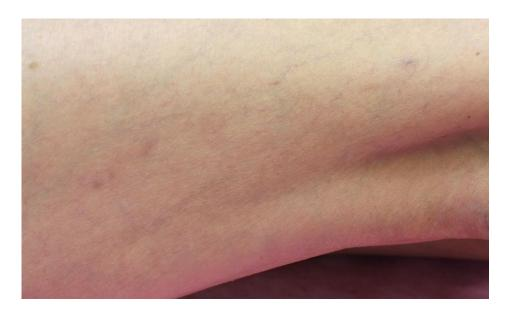






Case Study – VNd#009-E	Dr. Cruzy Tagger, Viora Ltd.
Patient	Female, 44 years old
Number of Treatments	1 V-Nd:YAG (3.5 mm spot size)







## **Legs veins**

Case Study – VNd#009-F	Dr. Cruzy Tagger, Viora Ltd.
Patient	Female, 44 years old
Number of Treatments	1 V-Nd:YAG (5.5 mm spot size, 130 J/cm <sup>2</sup> , 25 ms, Single)





Before 2 months after



## **Legs veins**

Case Study – VNd#009-G	Dr. Cruzy Tagger, Viora Ltd.
Patient	Female, 44 years old
Number of Treatments	1 V-Nd:YAG (5.5 mm spot size)







Case Study – VNd#009-H	Dr. Cruzy Tagger, Viora Ltd.
Patient	Female, 44 years old
Number of Treatments	1 V-Nd:YAG (2 x 4 mm <sup>2</sup> spot size)





Before 1 week after



Case Study – VNd#011	Dr. Cruzy Tagger, Viora Ltd.
Patient	Female, XX years old
Number of Treatments	1 V-Nd:YAG (2 x 4 mm <sup>2</sup> spot size)





Case Study – VNd#026-A	Dr. Tzachi Shelkovitz, Israel
Patient	Female, 56 years old
Number of Treatments	3 V-Nd:YAG (5.5 mm and 2 x 4 mm <sup>2</sup> spot size)





Case Study – VNd#026-B	Dr. Tzachi Shelkovitz, Israel
Patient	Female, 56 years old
Number of Treatments	3 V-Nd:YAG (5.5 mm and 2 x 4 mm <sup>2</sup> spot size)





Case Study – VNd#026-C	Dr. Tzachi Shelkovitz, Israel
Patient	Female, 56 years old
Number of Treatments	3 V-Nd:YAG (5.5 mm and 2 x 4 mm <sup>2</sup> spot size)





Case Study – VNd#026-D	Dr. Tzachi Shelkovitz, Israel
Patient	Female, 56 years old
Number of Treatments	2 V-Nd:YAG (5.5 mm and 2 x 4 mm <sup>2</sup> spot size)





Case Study – VNd#033	Dr. Tzachi Shelkovitz, Israel
Patient	Female, 43 years old
Number of Treatments	1 V-Nd:YAG (5.5 mm spot size)





Before 4 weeks after

Case Study – VNd#034	Viora Ltd., China
Patient	Female, 28 years old
Number of Treatments	2 V-Nd:YAG (2 x 4 mm <sup>2</sup> spot size)





Case Study – VNd#035	Viora Ltd., China
Patient	Female, 36 years old
Number of Treatments	3 V-Nd:YAG (2 x 4 mm <sup>2</sup> spot size)





## **Ankle Spider veins**

Case Study – VNd#059	Dr. Lee Bottem, Broken Arrow, OK, USA
Patient	Female, 60 years old
Number of Treatments	1 V-Nd:YAG (3.5 mm, 25 ms, 140 J/cm <sup>2</sup> )





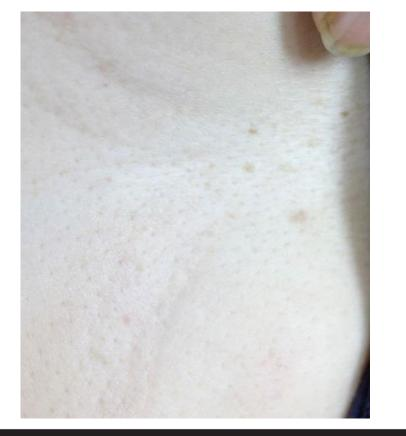






Case Study – VNd#008-B	Dr. Cruzy Tagger, Viora Ltd.
Patient	Female, 48 years old
Number of Treatments	1 V-Nd:YAG (3.5 mm spot size, 140 J/cm <sup>2</sup> , 20 ms, Single)





3 months after



Case Study – VNd#008-A	Dr. Cruzy Tagger, Viora Ltd.
Patient	Female, 48 years old
Number of Treatments	<b>1 V-Nd:YAG</b> (5.5 mm spot size, 140 J/cm <sup>2</sup> , 20 ms, Single)





#### **PWS**





## **Port Wine Stain**

Case Study – VNd#039	Dr. Matsidiso Moyaba, Polokwane, South Africa
Patient	Male, 26 years old (Fitzpatrick type V)
<b>Number of Treatments</b>	<b>5 V-Nd:YAG</b> (Single, 80 J/cm <sup>2</sup> , 5.5 mm spot size)







### **Face & Neck Port Wine Stain - Combination**

Case Study – CO#090	Dr. Anna Kudrina, Russia
Patient	Female
<b>Number of Treatments</b>	5 V-IPL – VP 530nm & V-Nd:YAG - 3.5 mm (around the eyes)











## **Armpits Hair Removal**

Case Study – VNd#012	Dr. Cruzy Tagger, Viora Ltd.
Patient	Female, 28 years old (Fitzpatrick VI)
Number of Treatments	5 V-Nd:YAG (9.5 mm spot size, 45 J/cm <sup>2</sup> , 25 ms, Single)







# **Armpits Hair Removal**

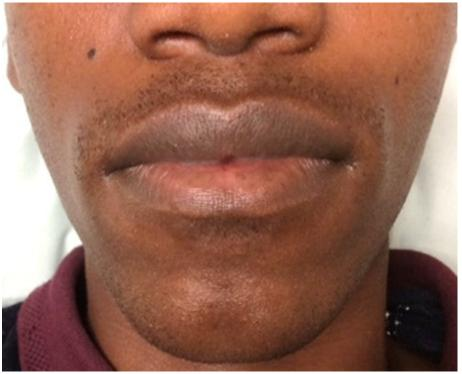
Case Study – VNd#036	Viora Ltd., China
Patient	Female, 32 years old (Fitzpatrick IV)
Number of Treatments	2 V-Nd:YAG ( 9.5 mm spot size, Single)

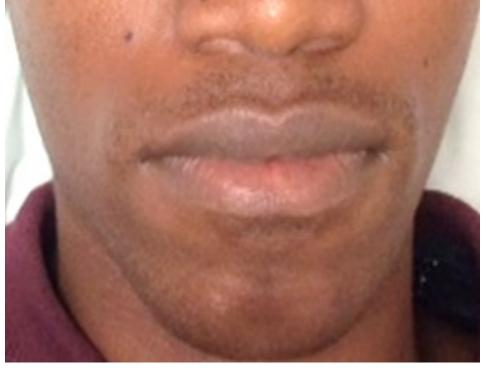




## **Facial Hair removal**

Case Study – VNd#038	Dr. Matsidiso Moyaba, Polokwane, South Africa
Patient	Male, 22 years old (Fitzpatrick type V)
<b>Number of Treatments</b>	2 V-Nd:YAG (Single, 30 J/cm <sup>2</sup> , 25 ms, 9.5 mm spot size)









Case Study – VNd#017-A	Dr. Cruzy Tagger, Viora Ltd.
Patient	Female, 68 years old
Number of Treatments	<b>1 V-Nd:YAG</b> (9.5 mm spot size, 25-35 J/cm <sup>2</sup> , 25 ms, Single)







Case Study – VNd#017-B	Dr. Cruzy Tagger, Viora Ltd.
Patient	Female, 68 years old
Number of Treatments	<b>1 V-Nd:YAG</b> (9.5 mm spot size, 25-35 J/cm <sup>2</sup> , 25 ms, Single)





1 month after

#### **Post-acne Scars**

Case Study – VNd#040-A Dr. Matsidiso Moyaba, Polokwane, South Africa

Patient Female, 22 years old (Fitzpatrick type VI)

**Number of Treatments 3 V-Nd:YAG** (Multiple, 30 J/cm<sup>2</sup>, 9.5 mm spot size)





#### **Post-acne Scars**

Case Study – VNd#040-B Dr. Matsidiso Moyaba, Polokwane, South Africa

Patient Female, 22 years old (Fitzpatrick type VI)

Number of Treatments 3 V-Nd:YAG (Multiple, 30 J/cm<sup>2</sup>, 9.5 mm spot size)

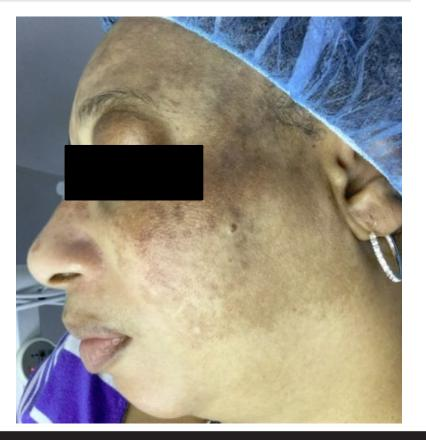






Case Study – VNd#051	Dr. Angelo P. Thrower, Miami, FL, USA
Patient	Female, 55 years old (Fitzpatrick V)
Number of Treatments	2 V-Nd:YAG (9.5 mm spot size, 35 J/cm <sup>2</sup> , 25 ms, Single)





8 weeks After

#### **Facial Acne Clearance**

Case Study – VNd#052-A

Dr. Angelo P. Thrower, Miami, FL, USA

Patient

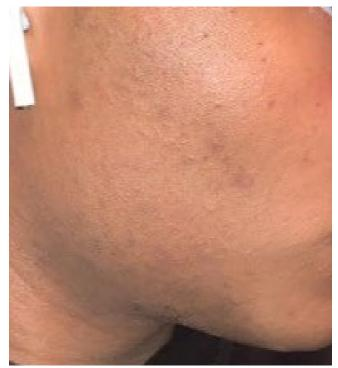
Male, 21 years old (Fitzpatrick type V)

Number of Treatments

6 V-Nd:YAG (Single, 30 J/cm², 25 ms, 9.5 mm spot size)







#### **Facial Acne Clearance**

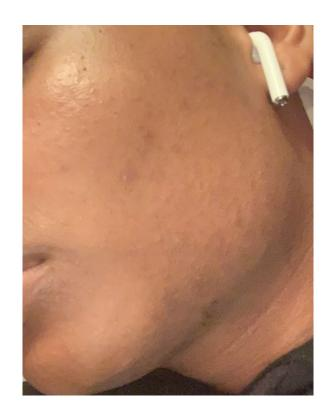
Case Study – VNd#052-B Dr. Angelo P. Thrower, Miami, FL, USA

Patient Male, 21 years old (Fitzpatrick type V)

**Number of Treatments** 6 V-Nd:YAG (Single, 30 J/cm<sup>2</sup>, 25 ms, 9.5 mm spot size)









Case Study – VNd#053	Dr. Angelo P. Thrower, Miami, FL, USA
Patient	Female, 47 years old (Fitzpatrick V)
Number of Treatments	3 V-Nd:YAG (9.5 mm spot size, 35 J/cm <sup>2</sup> , 25 ms, Single)





# Thank You!

Questions? Comments?



